Synergy Bipolar Hip Investigation

Note: This analysis compares the Synergy femoral stem prosthesis with all other bipolar hip prostheses.

This prosthesis has been identified as having a significantly higher rate of revision. For a detailed explanation of the process used by the Registry that results in identification of prostheses that have a higher than anticipated rate of revision please refer to the Prostheses with Higher than Anticipated Rates of Revision chapter of the most recent AOANJRR Annual Report, https://aoanjrr.sahmri.com/annual-reports-2023.

Note: Procedures using prostheses with no recorded use in 2022 are excluded from the comparator.

TABLE 1

Revision Rate of Primary Bipolar Hip Replacement

The revision rate of the Synergy bipolar hip prosthesis is compared to all other bipolar hip prostheses.

Table 1: Revision Rates of Primary Bipolar Hip Replacement

Component	N Revised	N Total	Obs. Years	Revisions/100 Obs. Yrs (95% CI)
Synergy	9	55	442	2.04 (0.93, 3.87)
Other Bipolar Hip	936	30207	90034	1.04 (0.97, 1.11)
TOTAL	945	30262	90476	1.04 (0.98, 1.11)

Yearly Cumulative Percent Revision of Primary Bipolar Hip Replacement

The yearly cumulative percent revision of the Synergy bipolar hip prosthesis is compared to all other bipolar hip prostheses.

Table 2: Yearly Cumulative Percent Revision of Primary Bipolar Hip Replacement

CPR	1 Yr	2 Yrs	3 Yrs	4 Yrs	5 Yrs	6 Yrs	7 Yrs	8 Yrs
Synergy	7.3 (2.8, 18.4)	7.3 (2.8, 18.4)	9.5 (4.1, 21.4)	12.2 (5.6, 25.4)	12.2 (5.6, 25.4)	18.0 (9.2, 33.4)	18.0 (9.2, 33.4)	18.0 (9.2, 33.4)
Other Bipolar Hip	2.5 (2.3, 2.7)	3.1 (2.9, 3.3)	3.6 (3.3, 3.8)	3.9 (3.6, 4.1)	4.2 (3.9, 4.5)	4.4 (4.1, 4.8)	4.7 (4.4, 5.1)	5.1 (4.7, 5.5)

CPR	9 Yrs	10 Yrs	11 Yrs	12 Yrs	13 Yrs	14 Yrs	15 Yrs
Synergy	18.0 (9.2, 33.4)	18.0 (9.2, 33.4)	22.1 (11.7, 39.5)				
Other Bipolar Hip	5.4 (4.9, 5.9)	5.7 (5.1, 6.2)	5.7 (5.2, 6.3)	5.8 (5.3, 6.5)	6.1 (5.4, 6.8)	6.5 (5.7, 7.3)	7.1 (6.1, 8.2)

CPR	16 Yrs	17 Yrs	18 Yrs	19 Yrs	20 Yrs	21 Yrs	22 Yrs
Synergy	22.1 (11.7, 39.5)	22.1 (11.7, 39.5)					
Other Bipolar Hip	7.6 (6.4, 8.9)	7.9 (6.6, 9.4)	7.9 (6.6, 9.4)	8.5 (6.8, 10.6)	8.5 (6.8, 10.6)		

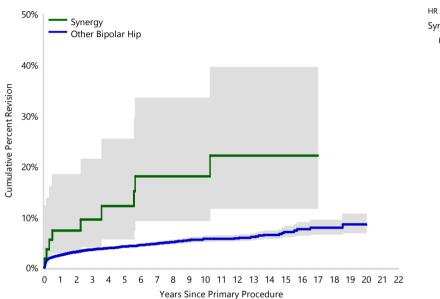
FIGURE 1

Yearly Cumulative Percent Revision of Primary Bipolar Hip Replacement

The yearly cumulative percent revision of the Synergy bipolar hip prosthesis is compared to all other bipolar hip prostheses. In addition, hazard ratios are reported.

Hazard ratios are reported for specific time periods during which the hazard ratio is constant. This is done to enable more specific and valid comparisons of the risk of revision over time. The pattern of variation in risk has important implications with respect to the underlying reasons for any difference.

Figure 1: Cumulative Percent Revision of Primary Bipolar Hip Replacement



HR - adjusted for age and gender
Synergy vs Other Bipolar Hip
Entire Period: HR=2.66 (1.37, 5.14), p=0.003

Number at Risk	0 Yr	1 Yr	2 Yrs	3 Yrs	4 Yrs	5 Yrs	6 Yrs	7 Yrs	8 Yrs	9 Yrs	10 Yrs	11 Yrs
Synergy	55	47	43	36	32	30	27	26	24	22	20	16
Other Bipolar Hip	30207	19464	14506	10878	8105	6033	4476	3325	2411	1854	1434	1178

Number at Risk	12 Yrs	13 Yrs	14 Yrs	15 Yrs	16 Yrs	17 Yrs	18 Yrs	19 Yrs	20 Yrs	21 Yrs	22 Yrs
Synergy	14	14	14	13	13	12	6	3	2	1	0
Other Bipolar Hip	936	739	579	446	333	255	171	104	41	9	0

Primary Diagnosis for Revised Primary Bipolar Hip Replacement

This table identifies the diagnosis of the primary procedure which was subsequently revised. This information is provided as there is a variation on outcome depending on the primary diagnosis. It is therefore important when considering the reasons for a higher than anticipated rate of revision that there is identification of the primary diagnosis. This information should be compared to the primary diagnosis for the revisions of all other bipolar hip prostheses.

Table 3: Primary Diagnosis for Revised Primary Bipolar Hip Replacement

	Syn	ergy	Other Bipolar Hip		
Primary Diagnosis	Number	Percent	Number	Percent	
Fractured Neck Of Femur	8	88.9	858	91.7	
Tumour			30	3.2	
Osteoarthritis			29	3.1	
Failed Internal Fixation			10	1.1	
Osteonecrosis	1	11.1	8	0.9	
Other			1	0.1	
TOTAL	9	100.0	936	100.0	

Reasons for Revision

This is reported in two ways: a percentage of primary procedures revised and as a percentage of all revision procedures.

% Primaries Revised: This shows the proportional contribution of each revision diagnosis as a percentage of the total number of primary procedures. This percentage can be used to approximate the risk of being revised for that diagnosis. Differing percentages between groups, with the same distribution of follow up time, may identify problems of concern.

% Revisions: The number of revisions for each diagnosis is expressed as a percentage of the total number of revisions. This shows the distribution of reasons for revision within a group but cannot be used as a comparison between groups.

Table 4: Primary Bipolar Hip Replacement - Reason for Revision

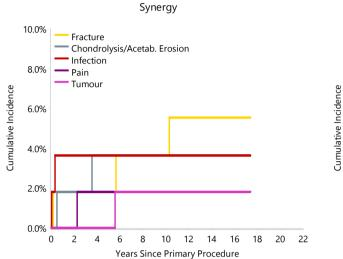
		Synergy			Other Bipolar Hip	
Revision Diagnosis	Number	% Primaries Revised	% Revisions	Number	% Primaries Revised	% Revisions
Infection	2	3.6	22.2	287	1.0	30.7
Prosthesis Dislocation/Instability				230	0.8	24.6
Fracture	3	5.5	33.3	174	0.6	18.6
Loosening				85	0.3	9.1
Chondrolysis/Acetab. Erosion	2	3.6	22.2	75	0.2	8.0
Pain	1	1.8	11.1	54	0.2	5.8
Tumour	1	1.8	11.1	5	0.0	0.5
Lysis				4	0.0	0.4
Leg Length Discrepancy				3	0.0	0.3
Malposition				3	0.0	0.3
Implant Breakage Stem				2	0.0	0.2
Incorrect Sizing				2	0.0	0.2
Progression Of Disease				2	0.0	0.2
Heterotopic Bone				1	0.0	0.1
Implant Breakage Head				1	0.0	0.1
Metal Related Pathology				1	0.0	0.1
Osteonecrosis				1	0.0	0.1
Other				6	0.0	0.6
N Revision	9	16.4	100.0	936	3.1	100.0
N Primary	55			30207		

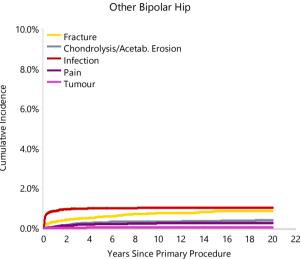
FIGURE 2

Cumulative Incidence Revision Diagnosis of Primary Bipolar Hip Replacement

This figure details the cumulative incidence of the most common reasons for revision. The five most common reasons for revision are included as long as each of these reasons account for more than 10 procedures or at least 5% of all revisions for the Synergy bipolar hip prosthesis. A comparative graph is provided of the cumulative incidence for the same reasons for revisions for all other bipolar hip prostheses.

Figure 2: Cumulative Incidence Revision Diagnosis for Primary Bipolar Hip Replacement





Type of Revision Performed for Primary Bipolar Hip Replacement

This analysis identifies the components used in the revision of the Synergy bipolar hip prosthesis and compares it to the components used in the revision of all other bipolar hip prostheses.

The reason this analysis is undertaken is to identify whether there is one or more components which are being replaced that differ from the components replaced for revisions of all other bipolar hip prostheses i.e. is there a difference in the type of revision undertaken for the Synergy bipolar hip prosthesis compared to all other bipolar hip prostheses.

Table 5: Primary Bipolar Hip Replacement - Type of Revision

	Syne	rgy	Other Bip	olar Hip
Type of Revision	Number	Percent	Number	Percent
Acetabular Component	3	33.3	296	31.6
THR (Femoral/Acetabular)	1	11.1	168	17.9
Bipolar Head and Femoral	2	22.2	128	13.7
Cement Spacer	1	11.1	39	4.2
Femoral Component			38	4.1
Removal of Prostheses			24	2.6
Reinsertion of Components			1	0.1
N Major	7	77.8	694	74.1
Bipolar Only	1	11.1	191	20.4
Head Only			28	3.0
Minor Components	1	11.1	23	2.5
N Minor	2	22.2	242	25.9
TOTAL	9	100.0	936	100.0

Revision Rates of Primary Bipolar Hip Replacement by State

This enables a state by state variation to be identified for the Synergy bipolar hip prosthesis and provides the comparative data for each of the states for all other bipolar hip prostheses.

The purpose of this analysis is to determine if the higher than anticipated rate of revision has widespread distribution between states. If there is widespread distribution then the reason for the higher than anticipated rate of revision is unlikely to be surgeon specific. If the prosthesis has been used in only a small number of states it is not possible to distinguish if the higher than anticipated rate of revision is related to the prosthesis, surgeon, technique or patient.

Table 6: Revised Number of Primary Bipolar Hip Replacement by State

Component	State	N Revised	N Total	
Synergy	NSW	3	10	
	VIC	0	14	
	QLD	4	8	
	WA	2	20	
	ACT/NT	0	3	
Other Bipolar Hip	NSW	303	10955	
	VIC	190	5284	
	QLD	202	6372	
	WA	90	2380	
	SA	80	3009	
	TAS	23	618	
	ACT/NT	48	1589	
TOTAL		945	30262	

Number of Revisions of Synergy Primary Bipolar Hip Replacement by Year of Implant

This analysis details the number of prostheses reported each year to the Registry for the Synergy bipolar hip prosthesis. It also provides the subsequent number of revisions of the primaries reported in that year.

Primary procedures performed in later years have had less follow up time therefore the number revised is expected to be less than the number revised in earlier years. For example, a primary procedure performed in 2022 has a maximum of one year to be revised, whereas a primary procedure performed in 2020 has a maximum of three years to be revised.

Table 7: Number of Revisions of Synergy Primary Bipolar Hip Replacement by Year of Implant

Year of Implant	Number Revised	Total Number
2000	0	1
2001	0	1
2002	0	10
2003	2	13
2004	1	9
2005	4	10
2006	0	3
2007	1	2
2008	0	1
2009	0	1
2011	0	1
2013	1	2
2017	0	1
TOTAL	9	55

Revision Rates of Synergy Primary Bipolar Hip Replacement by Catalogue Number Range

Many prostheses have a number of catalogue ranges. The catalogue range is specific to particular design features; more than one catalogue range usually indicates a minor difference in design in a particular Synergy prosthesis.

This analysis has been undertaken to determine if the revision rate varies according to the catalogue number range.

Model	Catalogue Range	Catalogue Description	Cement	Material	Coating	Fixation
Femoral Stem						
Synergy	71306109-71306118	POROUS HIGH OFFSET FEMORAL STEM	NO	METAL	HA COATED	
Synergy	71306709-71306718	HA STANDARD OFFSET PRESSFIT FEMORAL STEM	NO	METAL	HA COATED	
Synergy	71309009-71309018	POROUS PLUS HA STANDARD OFFSET FEMORAL STEM	NO	METAL	HA COATED	
Synergy	71309109-71309118	POROUS PLUS HA HIGH OFFSET FEMORAL STEM	NO	METAL	HA COATED	
Synergy	71316009-71316017	CEMENTED FEMORAL STEM	YES	METAL		MATT
Synergy	71316209-71316217	CEMENTED HIGH OFFSET FEMORAL STEM	YES	METAL		MATT

Table 8: Revised Number of Synergy Primary Bipolar Hip Replacement by Catalogue Number Range

Femoral Stem Range	N Revised	N Total
71306109-71306118	0	1
71306709-71306718	0	1
71309009-71309018	6	44
71309109-71309118	2	6
71316009-71316017	1	2
71316209-71316217	0	1
TOTAL	9	55

Revision Rates of Synergy Primary Bipolar Hip Replacement by Component

A prosthesis may be combined with multiple components. This analysis has been undertaken to determine if the revision rate varies according to the component with which it is combined.

Table 9: Revised Number of Synergy Primary Bipolar Hip Replacement by Bipolar Component

Bipolar Component	N Revised	N Total
Convene	6	43
Tandem	3	11
UHR	0	1
TOTAL	9	55